ASX ANNOUNCEMENT

Lamboo Resources is an Australian exploration company focusing on substantial flake graphite assets located in the East Kimberley and South Korea



Lamboo Resources Limited ABN 27 099 098 192



Operations Office

Unit 2 7 Packard Street Joondalup WA 6027 Telephone: +61 8 9301 1047

Pogisto

Registered Office Level 5, 10 Market Street Brisbane QLD 4000 Telephone: +61 7 3212 6203 Facsimilie: +61 7 3212 6250

Contact

Craig Rugless - Technical Director craig@lambooresources.com.au 0427 900 061 Richard Trevillion - CEO and Managing Director richard@lambooresources.com.au 0412 307 087

Website www.lambooresources.com.au 14 March 2013

SG BONUS FOR THE McINTOSH PROJECT

As part of the work underway for the establishment of an initial JORC resource at the McIntosh Project systematic SG (specific gravity or density) measurements of the diamond drill core have been undertaken at Targets 1, 2 & 3.

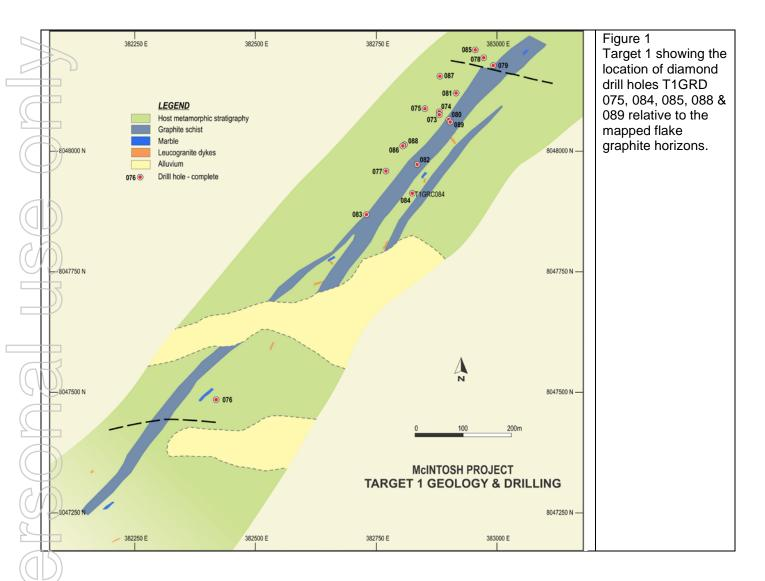
Highlights

- The initial SG data has confirmed that the sulphide rich flake graphite mineralisation at Targets 1 and 2 exhibits densities ranging from 2.23 in the oxide zone to 3.26 in the primary zone.
- The SG (or density of the mineralisation) is higher in the primary zone than for typical graphite deposits (est SG 2.2 to 2.6).
- This is positive for the project as it will result in more tonnes per cubic metre of ore mined.

Additional SG (specific gravity or densities) measurements on bulk core samples (average 1 m length of ½ NQ and HQ core) have been taken from drill holes T1GRD 074, 085, 088 & 089 at Targets 1 (**Figure 1**) and drill hole T1GRD 003 at Target 2. Additional SG data is also being collected from drill holes from Targets 2 and 3.

Table 1 confirms that the sulphide – rich graphite mineralisation in the primary zone below the oxidised zone (ie beyond a vertical depth of 18 to 20 m) is markedly higher than the SG values within the oxidised zone. The average SG in the oxide zone is 2.36 compared to the primary zone average of 2.75 while the quality of the flake graphite appears to be unaffected based on the drill hole petrographic data.





The increased density of the graphite mineralisation in the primary zone is due to the presence of sulphides (mainly pyrrhotite). Preliminary metallurgical testing has shown that the sulphide component can be largely separated at an early stage in the beneficiation process.

Potential Uplift Factor

Table 1 shows that an uplift factor ranging from 1.1x to 1.4x (av. 1.2x) can be expected within the primary zone containing the sulphide – rich graphite mineralisation at McIntosh compared with other documented graphite deposits that generally lack appreciable sulphides and have a lower overall SG (ie SG of 2.2 to 2.6). The uplift factor is based on the proportion of the relatively light flake graphite (density or SG ranging between 1.8 and 2.2) compared with the heavier sulphide (wt% of sulphur calculated as pyrrhotite with an SG of 4.65) plus the silicate host rock components (with a typical SG of 2.6) in the sample that now has a measured SG value (see column in **Table 1**). If all the minerals had the same density or SG as the overall SG of the host rock the uplift value would be equivalent to 1x (ie no affect) and this is apparent for the oxide zone at McIntosh.

This will also be reflected in the final JORC resource (targeted to be finalised this month) where the increased SG of the McIntosh sulphidic graphite mineralisation will be reflected by an expected uplift in terms of tonnes per cubic metre of ore mined within the heavier or more dense primary zone graphite mineralisation. In other words, the calculated volume within the ore zone will potentially contain more tonnes of graphite mineralisation than a comparable deposit with a similar grade.

LAMBO

Table 1 Specific Gravity Measurements and Estimated Vol% Graphite Content at Targets 1 and 3

Drill hole	Sample No	From (m)	To (m)	TGC%	Tot C%	Tot S%	SG	Po Content (wt%)	Graphite volume uplift factor x	Weathe
	LB558850SG	4.1	4.28	3.73	7.17	0.01	2.3	0.03	0.97	Oxide
	LB558851SG	5.08	5.25	5.92	9.36	0.02	2.33	0.05	1.03	Oxide
	LB558852SG	6.31	6.53	6.28	9.45	0.01	2.24	0.03	0.99	Oxide
	LB558853SG	7.81	7.96	4.61	7.3	0.02	2.48	0.05	1.06	Oxide
11GRD 089	LB557567	11	12	6.21	7.31	0.02	2.4	0.05	1.06	Oxide
	LB557569	13	14	5.74	7.21	0.03	2.41	0.08	1.06	Oxide
	LB557576	18	19	0.025	6.7	4.91	2.51	13.45	0.91	Oxide
1GRD 089	LB558849SG	21	22	7.5	7.62	5.61	2.23	15.37	0.96	Oxide
Averages				5.00	7.77	1.33	2.36		1.0	
_	LB557581	23	24	7.28	7.32	5.74	2.45	15.73	1.04	Primary
	LB558854SG	25	26	7.43	7.48	5.59	2.33	15.32	1.00	Primary
3	LB557589	31	32	7.16	7.17	5.13	2.52	14.06	1.08	Primary
))	LB557595	36	37	7.37	7.37	5.58	2.54	15.29	1.09	Primary
	LB557602	43	44	6.16	6.05	5.49	2.64	15.04	1.10	Primary
	LB558855SG	44	45	7.28	7.33	6.29	2.72	17.23	1.15	Primary
	LB558859SG	48	49	5.86	5.96	4.95	2.74	13.56	1.14	Primar
11GRD 088	LB557615	56	57	6.91	7.11	4.21	2.71	11.54	1.17	Primar
1GRD 088	LB558846SG	56	57	6.91	7.11	4.21	2.71	11.54	1.17	Primar
7)	LB557625	65	66	5.82	5.94	3.82	2.71	10.47	1.14	Primar
	LB557633	72	73	6.69	6.75	4.3	2.69	11.78	1.15	Primar
))	LB558847SG	72	73	6.64	6.65	4.26	2.71	11.67	1.16	Primary
リ	LB557637	75	76	7.08	4.98	7.17	2.7	19.65	1.13	Primary
	LB557646	84	85	10.4	10.6	5.21	2.73	14.28	1.25	Primary
	LB558848SG	84	85	10.4	10.5	5.28	2.77	14.47	1.27	Primar
1GRD 084	LB558857SG	88	89	7.12	7.23	4.54	2.76	12.44	1.19	Primary
	LB557653	91	92	8	8.26	4.52	2.7	12.38	1.18	Primar
7	LB558863SG	93	94	8.45	8.15	2.79	2.79	7.64	1.26	Primary
2	LB557657	95	96	4.46	4.48	3.28	2.76	8.99	1.14	Primary
))	LB558867SG	96	97	2.87	2.89	2.82	2.69	7.73	1.07	Primar
	LB558858SG	102	103	8.02	8.43	6.72	2.84	18.41	1.22	Primar
12GRD 003	LB556078	105.61	105.78	1.51	1.52	3.83	2.86	10.49	1.09	Primary
	LB556080	106.33	106.96	2.3	2.23	2.08	3.11	5.70	1.23	Primary
	LB556081	106.96	107.78	6.54	6.59	5.48	3.26	15.02	1.37	Primar
	LB558864SG	109.2	110	6.08	5.91	4.92	2.8	13.48	1.17	Primar
	LB558866SG	113.1	113.91	5.7	5.65	1.97	2.68	5.40	1.15	Primar
1GRD 075	LB558860SG	119	120	4.39	4.23	5.77	2.93	15.81	1.17	Primar
F1GRD 085	LB558865SG	125.5	126.4	5.51	5.24	2.71	2.83	7.43	1.20	Primar
	LB558861SG	131.3	131.9	5.62	5.41	5.18	2.96	14.19	1.22	Primar
Averages				6.41	6.36	4.62	2.75		1.2	



Target 1 – Drill Hole Petrology

Drill hole samples from Target 1 have confirmed the presence of strong flake graphite occurring as clumps as well as locally rimming stellate aggregates of sillimanite that would appear to indicate remobilisation and potential enhancing of flake graphite during retrograde metamorphism (refer Figures 2A and 2B). Figures 2C and 2D show that flake graphite has been concentrated along a series of anastomosing shears providing a natural separation of the flake graphite at Target 1. Graphite flakes are relatively consistent and vary in size from 20 to 160 um with an average 50 um in the samples examined.

The separation of flake graphite has been improved in preliminary metallurgical testing where float concentrates have achieved in excess of 30 TGC% graphitic carbon in the Test 4 cleaner concentrate (Table 2). Petrographic studies of the flotation concentrates confirm that the integrity of the flake graphite and flake size has been preserved (refer Figures 3A and 3B). Increased concentrations of flake graphite will be achieved by re-grinding and the use of simple classification techniques in addition to flotation in proposed metallurgical testwork.

Photomicrographs of flake graphite from Target 1 diamond drill holes under the polarising microscope




Figure 2A: Target 1 (Sample 507224 – T1GRD 84 100.85 m) showing flake graphite (gr) aggregates or "clumps" associated with minor quartz (Q) and muscovite (mu) in the graphitic schist host. Crossed polars under reflected and transmitted light. Field of view – 1.5 mm.



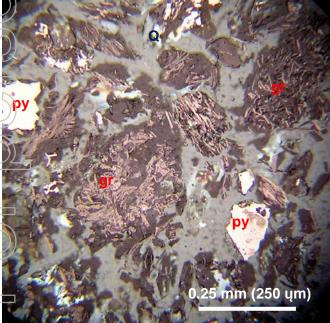


Figure 2B: Target 1 (Sample 507225 – T1GRD 84 102.41 m) – detail of flake graphite rimming sillimanite (sill). Graphite appears to have been re-mobilised during the metamorphic process. Crossed polars under reflected and transmitted light Field of view – 3 mm.



Photomicrographs of metallurgical float samples from the Target 1 metallurgical diamond drill hole -T1GRD 089.



transmitted light. Field of view – 1.5 mm.

Figure 3A: Target 1 Float Sample (Test 3 Con 1). Note the preservation of flake graphite (gr) aggregates and separate pyrite grains. Pyrite and quartz will be eliminated with further classification techniques. Plane polarised reflected light. Field of view – 0.75 mm.

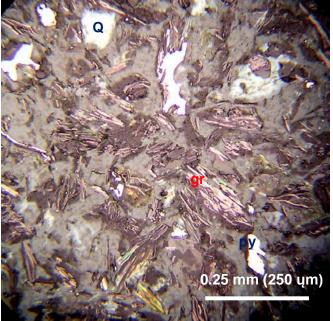


Figure 3B: Target 1 Float Sample (Test 4 Cleaner Con 2) showing good separation of graphite flakes. Plane polarised reflected light. Field of view – 0.75 mm.



\geq	Product	Mass			Graphitic Carbon			Total Carbon				Total Sulphur				
		g	%	Cum%	%	%dist	Cum %	Cum %dist	%	%dist	Cum %	Cum%dist	%	%dist	Cum %	Cum%dist
	Cleaner Con 1	23.2	2.4	2.4	30.7	11.1	30.7	11.1	28.6	9.2	28.6	9.2	4.16	1.7	4.2	1.7
	Cleaner Tails 1	32.1	3.3	5.6	15.0	7.5	21.6	18.7	17.1	7.6	21.9	16.7	6.56	3.8	5.6	5.5
	Cleaner Con 2	151.8	15.5	21.1	17.1	40.6	18.3	59.2	18.2	38.2	19.2	54.9	3.86	10.6	4.3	16.1
	Cleaner Tails 2	37.5	3.8	25.0	12.7	7.4	17.4	66.7	15.5	8.0	18.6	62.9	4.59	3.1	4.4	19.2
	Rougher tails	735.3	75.0	100.0	2.90	33.3	6.53	100.0	3.65	37.1	7.4	100.0	6.09	80.8	5.66	100.0
[Calc'd Head	979.9	100.0		6.53	100.0			7.39	100.0			5.66	100.0		
7	Assay Head				6.58											

Table 2 Metallurgical Graphite Flotation Testwork – Mass and Graphite Balances - Test 4

Target 1 - Ongoing Metallurgical Testwork

With the successful completion of initial grinding and flotation testwork a more comprehensive beneficiation study will commence shortly using bulk RC samples that have been transported to Perth. The bulk samples from Target 1 will be subject to further grinding and classification techniques in addition to ongoing flotation testwork to produce a flake graphite concentrate. For example, reverse gravity techniques such as hydrosizing and spiral concentrators have been used successfully for other flake graphite deposits. The use of these relatively simple techniques is supported by the obvious graphite separation apparent in drill water from the RC drilling program at McIntosh (refer ASX:LMB Announcement 13 Sept 2013).

Successful separation techniques will be subsequently trailed in a pilot plant designed specifically for the McIntosh flake graphite to help to refine techniques and establish a flow-sheet for the production of high grade flake graphite at the pre-feasibility and feasibility stages.

Dr Craig Rugless Technical Director

Competent Persons Statement

Information in this "ASX Announcement" relating to Exploration Results and geological data has been compiled by the Technical Director of Lamboo Resources Ltd, Dr Craig S. Rugless who is a Member of the Australian Institute of Mining and Metallurgy and a Member of the Australian Institute Geoscientists. He has sufficient experience that is relevant to the types of deposits being explored for and qualifies as a Competent Person as defined in the 2004 Edition of the "Australasian Code for Reporting of Exploration Results, Mineral Resources and Ore Reserves" (JORC Code 2004 Edition). He consents to the inclusion of this information in the form and context in which it appears in this report.